

RAPIDS STYLE GUIDE

07.11.19

RAPIDS: STYLE GUIDE LOGO USAGE

The RAPIDS purple is highly saturated and tends to "vibrate" when placed on certain colors. After extensive testing with a wide range of options, these combinations were found to best showcase the logo.





On darker and bolder backgrounds, use the white logo.

RAPIDS

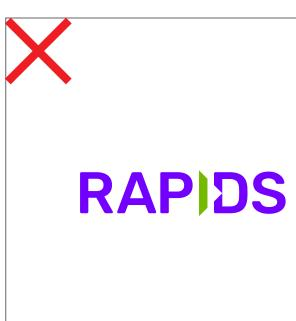
RAPIDS

RAPIDS

Only use the purple logo on white, under 20% gray, and extremely light backgrounds.

RAPIDS: STYLE GUIDE LOGO USEAGE: MISUSE

The RAPIDS logo was carefully crafted with consideration to its color, dimensions, and potential use cases. When using it, avoid doing any of the following.



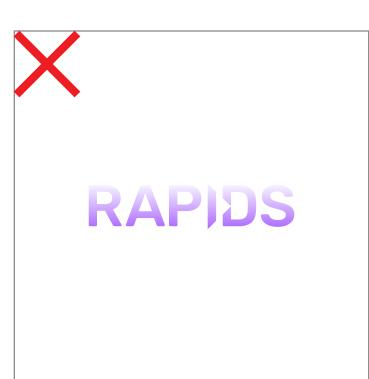
Do not modify individual letters of the logo, in color, size, or shape.




The only colors that should ever be used are RAPIDS purple and white.



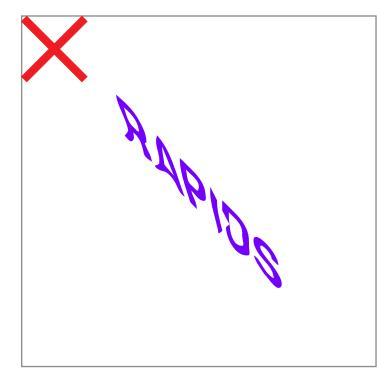




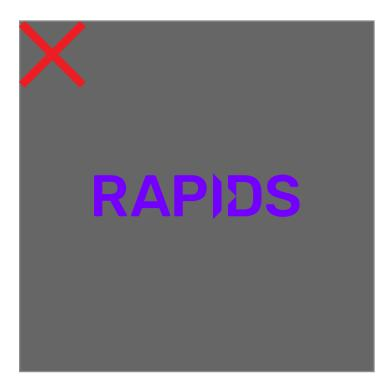
Never mask the logo under solids or gradients.



Never crop any part of the logo.



Never stretch, skew, rotate, or modify the logo's proportions.



Keep an eye on color choices and avoid situations where the logo vibrates or is hard to read.



To reflect the bold, clean lines of the logo, one modern, modular, opensource typeface has been chosen to represent the RAPIDS community.



HEADLINE AND SUBH

Lorem IpSu

Epsum factorial nor hic escorol. Olypian congolium sic ad.

SUPPORTING WEIGHTS

OPEN SANS REGULAR AaBbCcDdEeFfGgHhliJjKkLlMmNnOoPpQqRrSsTtUuVvWwXxYyZz1234567890

Open Sans ABCDEFGHIJKLMNOPQRSTUVWXYZ abcdefghijklmnopqrstuvwxyz 1234567890

HEADS		BODY COPY
um Dolor Sit	BOLD SEMIBOLD	Ma quande lingues coalesce, li grammatica del resultant lingue es plu simplic e regulari quam ti del coalescent lingues. Li nov lingua franca va esser plu simplic e regulari quam li existent Europan lingues.
on deposit quid pro quo In quarrels et gorilla		

RAPIDS: STYLE GUIDE COLOR PALETTE: PRIMARY

The vibrant RAPIDS palette was chosen after an extensive color exploration. Refer to the following when selecting your primary and accent design colors.

 PANTONE 2587 C

 C58
 M76
 Y0
 K0

 R116
 G0
 B255

 #7400ff
 K0
 K0

 PANTONE 2395 C

 C26
 M90
 Y0
 K0

 R210
 G22
 B210

 #d216d2
 K
 K

 PANTONE 130 C

 C0
 M32
 Y100
 K0

 R255
 G181
 B0

 #ffb500

 PANTONE 3125 C

 C84
 M0
 Y18
 K0

 R54
 G201
 B221

 #36c9dd
 H
 H
 H



RAPIDS STYLE GUIDE 1.2 / 11 JUL 19

RAPIDS: STYLE GUIDE COLOR PALETTE: SECONDARY

For supporting and background colors, please use these more muted selections.

PANTONE XXXX C M Y K R135 G53 B251

#8735fb

 PANTONE XXXX

 C
 M
 Y
 K

 R152
 G77
 B251

 #984dfb

PANTONE XXXX

C M Y K R167 G136 B228 #a788e4

PANTONE XXXX

C M Y K R102 G102 B102 #666666

 PANTONE XXXX

 C
 M
 Y
 K


 R186
 G186
 B188

 #bababc
 K

50%



The RAPIDS motif is comprised of the brand purple in the background with two modifiable, overlapping opaque-white squares.





RAPIDS: STYLE GUIDE MOTIF USEAGE

These squares are scaled large, typically close to the same size, and cropped to only reveal one of their points at a time. Feel free to move one square over the other, while maintaining a nice balance of point size and separation.

RAPIDS

RAP DS

RAPIDS


RAPIDS STYLE GUIDE 1.2 / 11 JUL 19

RAPIDS: STYLE GUIDE

Pay close attention to balance when moving one square over the other. Always have them overlap and never allow one square to be completely within the other. One point of each square should always be visible against the RAPIDS purple.

Motif usage should be limited to larger web banners and printed assets. For smaller assets, use a solid background.





RAPIDS STYLE GUIDE 1.2 / 11 JUL 19

